



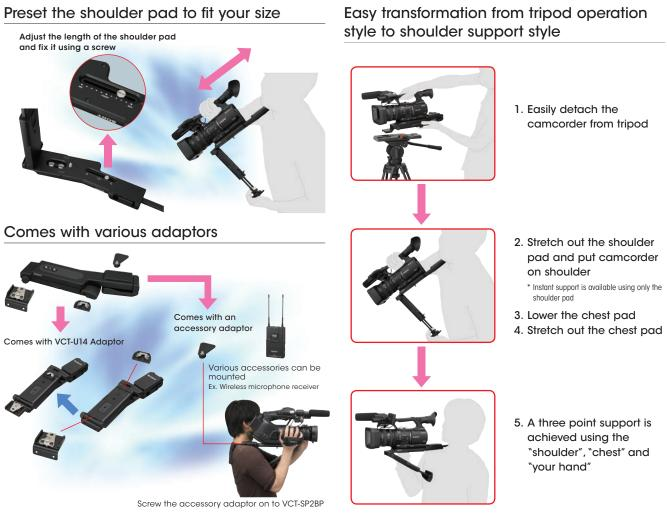
VCT-SP2BP VCT-SP1BP

Camcorder Support

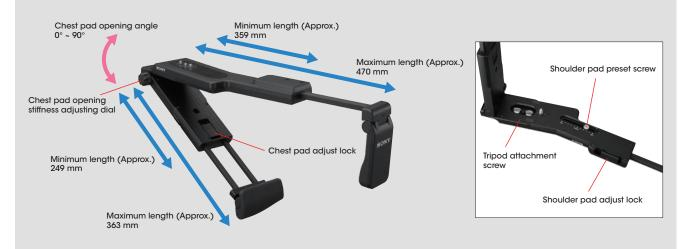
Two-way Camcorder Support System

Sony's new VCT-SP2BP camcorder support is designed to smoothly integrate with consumer and professional tripod heads. A quick release system allows camera operators to easily follow the action from tripod to stabilized handheld shooting and back again.





Perfect Design for Both Shoulder Support and Tripod Usage



Multi-purpose Camcorder Support System

Weight Support for Stable and Comfortable Shooting VCT-SP1BP is a weight support system for handheld camcorders. Shoulder and hip weight distribution reduce hand/arm load weight.



Maintain Shooting Mobility

Comfortable and portable, the monopod system provides mobility to allow flexible shooting styles. Easy set-up with one action harness connection attach/ detach system.



Easy setting

One Snap action

Supports Varieties of Shooting Styles

Using the VCT-SP1BP, you have the flexibility to move around while maintaining a stable shot even in crowded areas. Three main shooting styles are possible with the VCT-SP1BP.

- 1. Normal shooting
- 2. High angle shooting
- 3. Monopod shooting



Nomal Shooting

Perfect Design as a Camcorder Monopod

Remote Control Capability

Remote Commander[®] unit RM-1BP is supplied with this system. You can remotely control the basic functions of your camcorder such as record start/stop, zoom and focus. This is especially useful for high angle shooting where you cannot operate your camcorder directly,



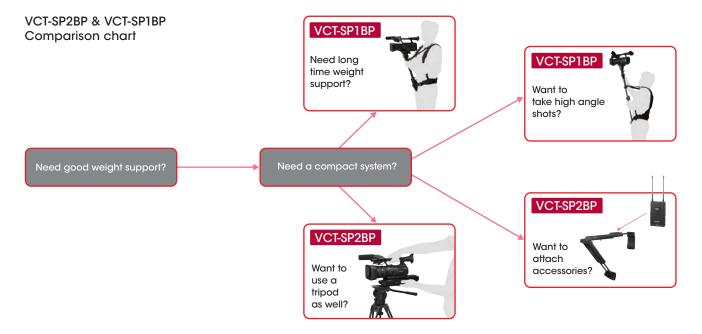
Remote Commander® unit RM-1BP is supplied





Monopod Shooting

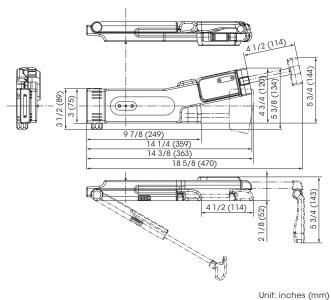




Specifications

	VCT-SP2BP
Dimension (Approx.)	W 14 1/4 x H 2 1/8 x D 5 3/8 inches (359 x 52 x 134 mm)
Weight (Approx.)	29.6 oz (840 g)
Maximum Load	4 kg (Not only camera, but all attached load)

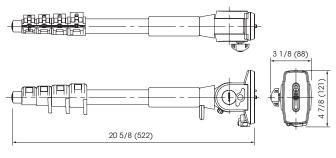
DIMENSIONS



Specifications

	VCT-SP1BP
	VCI-SPTBP
Monopod	
Dimension (Approx.)	Max. Height 65 7/8, Min. Height 20 5/8 inches (1670, 522 mm)
Weight (Approx.)	2 lb14 oz (1.3 kg)
Maximum Load	5 kg (Not only camera, but all attached load)
Tilting Angle <down></down>	60 degrees
Tilting Angle <up></up>	45 degrees
Remote Controller	
Rec. Start / Stop	Rec. Start / Stop
Zoom	Variable Zoom
Other functions	Zoom Speed (3steps), Zoom Direction Switch, Rec Review, Focus
Length of Cord (Approx.)	39 3/8 inches (1000 mm)

DIMENSIONS



Unit: inches (mm)

©2010 Sony Electronics Inc. All rights reserved. Reproduction in whole or in part without written permission is prohibited. Features and specifications are subject to change without notice. All non-metric weights and measurements are approximate. Sony, "make.believe" and their respective logos and Remote Commander are trademarks of Sony.